

GOVERNMENT OF KARNATAKA

DEPARTMENT OF HEALTH & FAMILY WELFARE

COVID-19

MEDIA BULLETIN

DATE: 08.02.2023

The first case of Corona Virus infection, which has caused a pandemic resulting in catastrophic health implications and human miseries throughout the globe, was detected in state on 08.03.2020. It was a case of international traveler returning to Bengaluru Urban.

A robust surveillance system with elaborate contingency plan is in place for limiting the spread of the disease.

In the fight against COVID-19 pandemic an effective intervention in the form of COVID vaccination has been implemented in Karnataka since January 16th 2021 as per Government of India operational guidelines.

The state is addressing the ongoing challenge of COVID 19 through the 5 pillars of Management i.e., "Test- Track- Treat- Vaccinate and Adherence to COVID Appropriate Behaviour".

1	Today's Discharges	31
2	Total Discharges	4032685
3	Today's Tests Conducted	5770
4	Total Tests Conducted	70058692
5	New Cases Reported Today (07.02.2023, 00:00 to 23:59)	25
6	Total Active Cases	108
7	Today's Deaths Reported	0
8	Total Covid Deaths	40267
9	Total Positive Cases	4073102
10	Positivity Rate for the day (07.02.2023, 00:00 to 23:59)	0.43%
11	Weekly Total Positivity Rate [#]	0.42%
12	Case Fatality Rate (CFR) for the day (07.02.2023, 00:00 to 23:59)	0.00
13	Weekly Case Fatality Rate [#]	0.00

From 02-02-2023 to 08-02-2023

		CUMULATIVE						
SI. No	Intl Airport	No of Intl flights	No of passengers	Passenger tested	Result Recived	Positive Reports	Positive (Feb - 2023)	Positive since 2020
1	Bengaluru	26	4666	116	134	0	03	3614
2	Managaluru	4	467	11	0	0	0	678

	Particulars	Cumulative
Α	Total Passengers screened at Air ports	2357576
В	Total Passengers tested at Airports	72923











COVID-19 Vaccination cove Source: CoWIN	N Portal district wise	and the control of th
	Day 753 (till 3:30 PM)	Cumulative (16.01.2021 to 08.02.2023)
Achievement of HCW 1st dose	1	766652
Achievement of HCW 2nd dose	O	767122
Achievement of HCW Precaution Dose	278	545014
Achievement of FLW 1st dose	1	946407
Achievement of FLW 2nd dose	2	949613
Achievement of FLW Precaution Dose	305	610591
Achievement of 12-14 years 1st dose	0	2325079
Achievement of 12-14 years 2nd dose	1	2150500
Achievement of 15-17 years 1st dose	1	2816364
Achievement of 15-17 years 2nd dose	0	2719764
Achievement of 18-44 years 1st dose	105	29396136
Achievement of 18-44 years 2nd dose	358	29575211
Achievement of 44-59yrs 1st dose	19	11601200
Achievement of 44-59yrs 2nd dose	69	11776431
Achievement of above 60 years 1st dose	10	7321538
Achievement of above 60 years 2nd dose	45	7450785
Achievement of 18+ years Precaution Dose	6343	6704102
Achievement of 60+ years Precaution Dose	900	3710350
Achievement of > 45 years 1st dose	29	18922738
Achievement of > 45 years 2nd dose	114	19227216
Total 1st dose administered	137	55173376
Total 2nd dose administered	475	55389426
Total Precaution Doses administered	7826	11570057
Total Achievement	8438	122132859
Severe AEFIs	0	2
Serious AEFIs	0	23

LABORATORY DATA

Test do	ne details	s -07-02-2023
---------	------------	---------------


Date	Rapid Antigen Detection Test	RT PCR & Other methods	Total Test		
Today	2031	3739	5770		
Cumulative Total (For 2023 till today)	110787	217357	328144		
Cumulative Total (For 2022)	3165442	9977684	13143126		
Cumulative Total (For year 2021)	6954678	35436679	42391357		
Cumulative Total (for year 2020)	3726803	10469262	14196065		
Cumulative Total (Tilldate)	13957710	56100982	70058692		

	Genome Sequencing COVID -19 Variants identified till date.									
SI.		March 20	21- Dec-2021	Jan-2022	!- Dec-2022		Jan-23	Grand Total		
No.	VoC/VoI	VOC reported	% contribution	VOC reported	% contributio	VOC reported % contribution		VOC reported	% contribution	
1	Alpha	156	3.50%	-	-	-		156	0.80%	
2	Beta	8	0.20%	-	-	-		8	0.04%	
3	Delta & its Sublineages	4027	90.70%	599	4.02%			4626	23.76%	
4	Others (ETA/kappa/ pango)	184	4.10%	961	6.45%	77	53.47%	1222	6.27%	
5	Omicron of Which	66	1.50%	13319	89.50%	67	46.52%	13452	69.11%	
5a	BA 1.1.529	62	93.90.%	1809	13.58%	2	2.98%	1873	13.92%	
5b	BA1	4	6.10%	132	0.99%			136	1.01%	
5c	BA2	-		9804	74.53%	5	7.46%	9909	73.66%	
5d	BA3	-	-	19	0.14%			19	0.14%	
5e	BA4	-	-	102	0.76%	0		102	0.75%	
5F	BA5	-	-	1132	8.49%			1132	8.41%	
	(i) XBB			221	1.65%	60	89.55%	221	1.61%	
	Total	4441		14879		144		19464		

^{*}Data received from SSU.









Programmatic Updates

Mental Health Counselling Data (held on 07.02.2023)

No of patients counselled	Cumulative No of patients counselled
06	2807849

1	Karnataka has operationalised State Control Room & District Control Room for real time monitoring, address
	COWIN portal issues, AEFI queries and media scanning.
02	"Corona Watch" Mobile AP-P- can be downloaded from https://covid19.karnataka.gov.inln this app you can see
	the spots visited by Positive Patients up to 14 days Prior to testing Positive. Also, it shows the nearest First
	Respondent Hospitals and Helpline numbers.
03	During the COVID-19 lockdown period, for assisting public on fever, cold, cough & respiratory Problems
	a unique helpline Number 14410 called "Apthamitra" has been started by Government of Karnataka. 210 lines
	have been reserved for receiving calls of COVID-19.
04	To know the Result of the Covid test using SRF ID, please followthe link-
	https://www.covidwar.karnataka.gov.in/service1

Appeal to Public: Any individual who has been in personal contact with COVID-19 infected person must remain in Home Isolation irrespective of having any symptoms or not. Also, should self-notify if symptomatic to nearest Government Hospital or free call "Aptamitra" Helpline 14410. Follow COVID appropriate behavior such as maintain personal hygiene, wear mask covering both nose and mouth, use tissue paper/handkerchief while coughing or sneezing, frequently wash hands with soap and water or use hand sanitizer, maintain social distance and avoid attending mass social gatherings etc.,

Help us to Help you ←------Stay Home, Be Safe
Let us fight COVID-19 together

All the Guidelines and Advisories are available at State Health and Family Welfare Department Website:

https://karunadu.karnataka.gov.in/hfw/kannada/Pages/covid-19.aspx

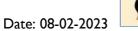
Govt. of Karnataka Official COVID-19 Information Website:

http://covid19.karnataka.gov.in

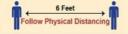
Date: 08-02-2023

COVID-19 Vaccination Program Information:

	District wise COVID-19 vaccination coverage Cumulative till 08.02.2023, 3:30 PM (Source: District wise coverage in CoWIN Portal)																				
	District	Achievem	ent Health C	are Worker	10000	ent Front Li	S 800 00	Achievem	ent of 12-14	Achieveme	ent of 15-17 ars	Achieveme	ent of 18-44 ears	Achievement	19/100	Achievement of 18+ years	Achievement of 60+ years		Total Ad	chievement	
LNo.		1st Dose	2nd Dose	Precaution Dose	1st Dose	2nd Dose	Precaution Dose	1st Dose	2nd Dose	1st Dose	2nd Dose	1st Dose	2nd Dose	1st Dose	2nd Dose	Precaution Dose	Precaution Dose	1st Dose	2nd Dose	Precaution Dose	Total Doses Administered
1	BBMP	210431	207280	99751	382051	373679	146698	297417	254472	361852	356080	5758810	5673519	2678524	2645425	844455	402599	9689085	9510455	1493503	20693043
2	Belagavi	44528	44845	38293	69155	69212	56498	188091	177662	232788	227724	2093246	2142158	1438683	1477868	408429	292394	4066491	4139469	795614	9001574
3	Mysore	40382	40875	27151	36042	36593	21804	109409	108266	135339	134858	1389157	1409771	1035511	1056067	509261	216946	2745840	2786430	775162	6307432
4	Bellary	22180	22599	20191	21523	21523	14632	126598	119998	157176	151503	1304880	1325501	749173	770577	404265	142738	2381530	2411701	581826	5375057
5	Tumkur	22971	23071	19934	20666	21978	14541	90168	81739	100682	97151	1077507	1079287	914908	928241	185981	113582	2226902	2231467	334038	4792407
6	Kalaburgi	23725	24007	14424	25977	26078	17282	120383	105082	151095	129137	1159553	1183536	658624	685812	154530	77829	2139357	2153652	264065	4557074
7	Vijayapura	16706	16991	12755	27566	27575	23902	100525	98473	118089	106921	1036558	1015798	640366	645097	253667	124406	1939810	1910855	414730	4265395
8	Dakshina Kannada	50266	48863	30207	14149	14561	12263	71765	67971	96010	95114	946329	955097	707647	712636	114806	89774	1886166	1894242	247050	4027458
9	Dharwad	22160	22259	19827	18317	18856	20101	74375	64792	84028	79647	902948	908847	567542	583075	186565	94079	1669370	1677476	320572	3667418
10	Hassan	17500	17788	14430	18297	18898	13927	51464	49004	60606	58282	734311	741688	610340	623355	239535	186414	1492518	1509015	454306	3455839
11	Bagalkot	18111	18325	14004	26216	26195	14251	81930	71988	93039	88739	841108	838580	538128	544599	145619	91542	1598532	1588426	265416	3452374
12	Mandya	15343	15590	14152	14442	15038	13655	54427	51484	60344	59909	691623	715261	633306	653055	254385	187866	1469485	1510337	470058	3449880
13	Raichur	14963	15297	13449	11493	11952	12244	86775	82066	82595	81068	874102	882354	465393	475556	206934	78310	1535321	1548293	310937	3394551
14	Bangalore Urban	35048	34254	21014	28908	30726	29179	56462	50752	62378	61654	950202	931671	388661	378075	230262	66245	1521659	1487132	346700	3355491
15	Chitradurga	13632	14283	14926	30005	29676	33502	60740	54835	75408	73273	701027	706883	541263	549511	166037	134432	1422075	1428461	348897	3199433
16	Shimoga	23172	22800	14380	18198	18050	9739	58274	49861	72266	70070	736030	731613	555689	562897	166677	81204	1463629	1455291	272000	3190920
17	Bidar	13603	13864	11778	22583	22960	16998	73134	67095	87232	85291	739638	764311	487462	510320	117368	79159	1423652	1463841	225303	3112796
18	Davanagere	15959	15944	11747	15943	16331	8424	54102	53396	79832	79130	697429	705371	519646	532565	198312	103006	1382911	1402737	321489	3107137
19	Kolar	14830	15157	13869	17451	18127	19242	55059	51971	76044	72652	721702	750053	452199	470947	203968	130712	1337285	1378907	367791	3083983
20	Haveri	9738	9896	8819	9053	9505	8477	59515	59135	76739	73329	727793	730010	460341	471159	128537	77298	1343179	1353034	223131	2919344
21	Koppal	10231	10364	11131	12269	12634	12547	67181	66478	84049	82476	626507	621332	355389	366640	213338	90153	1155626	1159924	327169	2642719
22	Uttar Kannada	15452	15548	13495	11067	11394	9333	44645	44058	57304	56262	575223	578275	472860	482341	131371	95679	1176551	1187878	249878	2614307
23	Udupi	24295	24330	19030	7315	7576	6916	35901	35876	49362	48965	510660	506901	463478	463261	146955	149996	1091011	1086909	322897	2500817
24	Chikkaballapur	9716	9921	9147	10770	11066	8874	44788	43144	59063	58221	546842	546750	417652	425497	200090	95205	1088831	1094599	313316	2496746
25	Yadgir	6255	6430	6433	17768	17816	12801	63198	52338	63322	58143	529628	547831	290156	306072	184143	59924	970327	988630	263301	2222258
26	Bangalore Rural	11354	11622	10564	17601	18589	16412	39917	37791	41386	40119	513240	553617	297410	298334	165163	54345	920908	960072	246484	2127464
27	Ramanagara	9262	9593	9106	12908	13422	13475	34080	31281	40087	38895	450501	463212	357906	365747	140826	121131	904744	922150	284538	2111432
28	Chikamagalur	10132	10319	8745	7874	8249	4976	33889	33572	42414	42261	423084	435203	379090	383993	131137	76231	896483	913597	221089	2031169
29	Gadag	10371	10528	9201	8980	9233	7034	41930	38755	59185	57720	487438	480967	313460	317797	89455	62201	921364	915000	167891	2004255
30	Chamarajanagar	7992	8112	7255	7017	7222	6481	30428	28833	32327	31756	427974	419891	351596	357697	114833	93019	857334	853511	221588	1932433
31	Kodagu	6344	6367	5806	4803	4899	4383	18509	18332	24323	23414	221086	229923	180335	183000	67198	41931	455400	465935	119318	1040653
	Total	766652	767122	545014	946407	949613	610591	2325079	2150500	2816364	2719764	29396136	29575211	18922738	19227216	6704102	3710350	55173376	55389426	11570057	122132859













	Districtwise Abstract of COVID-19									
SI. No	District Name	Today's Positives	Total Positives	Today's Discharges	Total Discharges	Total Active Cases	Today's Reported Covid Deaths	Total Covid Deaths	Death due to Non-Covid reasons	
1	Bagalakote	0	41209	0	40840	0	0	369	0	
2	Ballari	0	117395	0	115606	0	0	1787	2	
3	Belagavi	0	101831	0	100823	0	0	1006	2	
4	Bengaluru Rural	0	80386	0	79473	1	0	912	0	
5	Bengaluru urban	22	1877623	25	1860558	74	0	16990	1	
6	Bidar	0	30057	0	29633	0	0	420	4	
7	Chamarajanagara	0	44381	0	43842	0	0	528	11	
8	Chikkaballapura	0	56178	0	55712	3	0	462	1	
9	Chikkamagaluru	0	58084	0	57677	0	0	407	0	
10	Chitradurga	0	46601	0	46359	0	0	242	0	
11	Dakshina Kannada	0	137196	0	135333	1	0	1852	10	
12	Davanagere	0	58183	0	57552	3	0	628	0	
13	Dharwada	0	86394	0	84978	0	0	1409	7	
14	Gadag	0	30698	0	30359	0	0	339	0	
15	Hassana	0	145836	0	144522	3	0	1309	2	
16	Haveri	0	27228	0	26554	0 0		674	0	
17	Kalaburagi	0	77653	0	76762	76762 0		891	0	
18	Kodagu	0	50875	1	50516	4	0	354	1	
19	Kolara	0	64226	3	63558	1	0	667	0	
20	Koppala	0	41591	0	41046	0	0	545	0	
21	Mandya	0	102458	0	101745	1	0	712	0	
22	Mysuru	0	234006	1	231426	7	0	2573	0	
23	Raichuru	1	46330	0	45958	3	0	369	0	
24	Ramanagara	0	31328	1	30978	1	0	349	0	
25	Shivamogga	1	84683	0	83532	5	0	1145	1	
26	Tumakuru	0	160878	0	159655	0	0	1223	0	
27	Udupi	1	96458	0	95907	1	0	550	0	
28	Uttara Kannada	0	72042	0	71223	0	0	819	0	
29	Vijayapura	0	41233	0	40711	0	0	522	0	
30	Yadagiri	0	30025	0	29814	0	0	211	0	
31	Others*	0	36	0	33	0	0	3	0	
	Total	25	4073102	31	4032685	108	0	40267	42	













Annexure – I

			Today's Discharges
Sl.No	District Name	Total	Patient Number*
1	Bagalakote	0	0
2	Ballari	0	0
3	Belagavi	0	0
4	Bengaluru Rural	0	0
5	Bengaluru Urban	25	4129296 4129325 4129341 4129361 4129365 4129366 4129370 4129378 4129381 4129387 4129395 4129396 4129404 4129408 4129411 4129414 4129419 4129427 4129375 4129383 4129389 4129406 4129433 4129444 4129359
6	Bidar	0	0
7	Chamarajanagara	0	0
8	Chikkaballapura	0	0
9	Chikkamagaluru	0	0
10	Chitradurga	0	0
11	DakshinaKannada	0	0
12	Davanagere	0	0
13	Dharwada	0	0
14	Gadag	0	0
15	Hassana	0	0
16	Haveri	0	0
17	Kalaburagi	0	0
18	Kodagu	1	4129347
19	Kolara	3	4129398 4129399 4129400
20	Koppala	0	0
21	Mandya	0	0
22	Mysuru	1	4129357
23	Raichuru	0	0
24	Ramanagara	1	4129424
25	Shivamogga	0	0
26	Tumakuru	0	0
27	Udupi	0	0
28	Uttara Kannada	0	0
29	Vijayapura	0	0
30	Yadagiri	0	0
	Total	31	

^{*} Patient numbers are State P Code

Annexure - 2

Date: 08-02-2023

No COVID-19 Death reported today.



